#### CONSEIL DE L'ATLANTIQUE NORD NORTH ATLANTIC COUNCIL

361

Translaters

LI BUREAU I. LE EXI. A RENVOYER

EXEMPLAIRE COPY

ORIGINAL: FRENCH 7th July, 1955

NATO CONFIDENTIAL DOCUMENT C-M(65)58

CREDITS GRANTED BY NATO MEMBER COUNTRIES TO THE USSR, THE EASTERN EUROPEAN COUNTRIES(1) AND COMMUNIST CHINA

ELEVENTH REPORT BY THE COMMITTEE OF ECONOMIC ADVISERS TO THE COUNCIL COVERING THE PERIOD UP TO 31ST DECEMBER, 1964

The present report is the eleventh of its kind(2). It has been prepared in pursuance of the new reporting procedure on credits of over 180 days granted to Communist countries(3) approved by the Committee of Economic Advisers on 18th February, 1965(4). However, not all member countries have furnished the information required to show separately in the report the amount of new outstanding credits granted during the six-month period covered by it, namely from 1st July to 31st December, 1964, and clarification has had to be requested from certain delegations; it has proved necessary, therefore, to postpone until the next report the inclusion of separate data on these new credits.

- 2. In addition to the usual data, the present report gives information which is new in three respects:
  - (i) \*n the amount of outstanding credits granted for a period of over five years;
  - (ii) on the amount of credits granted to each of the following countries: Albania, Bulgaria, Czechoslovakia, Hungary and Rumania (whereas in the previous reports a total figure was given for these countries under the heading "other Soviet bloc countries");

(1) Albania, Bulgaria, Czechoslovakia, Hungary, Poland, Rumania, Soviet-occupied Zone of Germany.

(2) Previous reports have been circulated under the following references: C-M(60)63, C-M(61)7, C-M(61)55, C-M(62)8, C-M(62)63, C-M(62)150, C-M(63)46, C-M(63)131, C-M(64)62 and C-M(64)134.

(3) AC/127-D/174(Final). (4) AC/127-R/152 (Item I).

### CONFIDENTIAL 55)58

on total Vietnam & together. and credits Mongo granted to olia, these North Kore Korea, Nor North taken

### H FINDINGS

- Communist forecast mathese cred \$249.8 millevel reac \$568.9 millevel for 1964 in this North Korea percentage. reached on 30th credits amounted million, on the included, million of credits countries During ion of credits of over five 1 ed on 30th June, 1964, the in ion, or 58%. The fact that luded, for the first time, th and North Vietnam (\$16.9 mil the e second half of 1964, cre increased substantially, enth report. On 31s to \$1,549.6 million, its of over five year unat the credits at those granted to million) hardly modern increase is years. credits chis December, thus Compared figure of granted confirming to Mongolia, modifies 1964, e included the င်္ဂ the
- second hall to the USS \$317 mills increase s Communist the This large increase the mainly to une the half of 1964 is attributable mainly to une the he USSR and to Eastern Europe which have gone up by million and \$193 million respectively. It is the million and \$193 million of the reporting procedure. credits proportions: during largest granted
- (a) about credits 13% the USSR reached g597 million, rising ΛQ

C DISCLOSURE / DECLASSIFIE - MISE EN

- (d) credits to the end ó rose to & the Eastern Eu to \$862 mi June 1964; European millien, countries, 25% above t their level taken
- credits to the Soviet-occup ameunting to \$65.1 million terms, shown the most vigor tern European Soviet-occupied Zone 5,1 million - have, most vigorous growth countries: 84.4%; have, in of H among percentage Germany
- first Sovie slower at the 8461.8 Hungary credits ct time since r than that million, 1. end of the Union; and င်္ဂ Albania, Bulgaria, Rumania, grouped i ion, i.e. 35% more the first lace 1962, the their half credits gran e than the together, Czechoslovakia, granted their rate reached ç For has amount the been
- credits on 31st December, ç Poland, , which. increased amounted bу δ \$334 6 14.8% million
- 5. credits comes rise after of 132% six-month 132% The a considerable share since the Communist periods. of Communist end drop 0 countries Which June China 1964. took מנ equal to the place This total during upward 2°278 increase million,

- The share of the various recipient countries in the total credits outstanding as of 31st December, 1964, is the Soviet Union: 38.5%, Poland: 21.6%, Rumania: Czechoslovakia: 7.8%, Hungary: 7%, Bulgaria: 7%, Communist China: 4.8%, Soviet-occupied Zone of Germany: North Korea and North Vietnam, together: 1.1% 4.2%, Mongolia,
- 7. On 31st December, 1964, credits of over five years granted to the USSR and to the Eastern European countries amounted to \$249.8 million - of which, a balance of \$72.5 million represented government-to-government credits granted to Poland before the setting up of the reporting procedure, and \$177.3 million represented private credits guaranteed by the governments. value of credits of over five years equalled 17.1% of the total credits granted to these countries. The Soviet Union was the main recipient with \$139.4 million, followed by Poland: \$72.8 million, Czechoslovakia: \$19.3 million, Hungary: \$17.3 million and Bulgaria: \$1 million. The bulk of The bulk of the private credits of over five years duration guaranteed by governments has been granted in 1964, in particular in the course of the second half of that year(1). They have a significant share, about 33.6%, in the increase (8431.2 million) noted in the private guaranteed credits between December 1963 and December 1964.
- In 1964, NATO countries' exports to the USSR increased by 29%, to the Eastern European countries by 24% and to Communist China by 14%. In that year, exports from North American countries to Communist countries grew faster than those from their European allies, the latter's exports to the USSR even fell by 7.3% below their 1963 level(2). But during the second half of 1964, European exports to Communist countries, in particular to the USSR and Communist China, showed a marked recovery. At the same time, exports from NATO North American member countries to the USSR declined markedly following a decrease in Soviet wheat purchases. Exports to Eastern European countries were slightly lower than during the first half of 1964 but remained high in comparison to the previous six-month periods. Finally, Canadian sales to Communist China were distinctly larger than during the first half of 1964 and the second half of 1963. It is, however, arbitrary to correlate the curves of exports to Communist countries and of credits granted to them(3). To do so would be the more fallacious since the importance of credits of over five years is growing and these are even less likely than the others to correspond to exports which have taken place during the period under examination.

OTAN/NATO, Paris, XVIe. (Signed) A. VINCENT Acting Chairman

(1)See Committee of Economic Advisers' documents in the series AC/127-NEC.

For further details see AC/127-D/191(Revised). It is not possible on the basis of available information to determine at what period the delivery of goods, to which the credits apply, is carried out, nor in consequence to establish a precise comparison between the volume of credits and of exports.

# DECLASSIFIED - PUBLIC DISCLOSURE / DECLASSIFIE - MISE EN LECTURE PUBLIQUE

NATO CONFIDENTIAL C-M(65)58

#### TABLE I

# DEVELOPMENT OF CREDITS OUTSTANDING TO COMMUNIST COUNTRIES

(in million US. \$)

	31st July 1959	31st Decomber 1961	31st Deccmber 1962	31st December 1963	30th June 1964	31st December 1964
USSR	28.3	236.5	283.5	350.9	279.7	596.6
Eastern Europe(1)	231.7.	433.0	512.7	0°299	668,9	861.5
TOTAL	270.0	£*699	796.2	1,017.9	94,8.6	1,458.1
Communist China	n.a.	61,9	88.7	9°67	32,1	9°72
Mongolia, North Korea and North Vietnam	n, a.	n.a.	n.a.	n, a,	ជ	16.9
GRAND TOTAL:	270.0	731.4	884.9	1,067.5	2°036	1,549.6

## Poland, Rumania, Czechoslovakia, Hungary, Bulgaria, Albania and the Soviet-occupied Zone of Germany, (1) Eastern Europe:

TABLE II

CREDITS AS OF 31ST DECEMBER, 1964

(in million US \$)

	Outstanding credits of over 180 days	of which, outstanding credits of over five years
USSR	596.6	139.4
Poland	334.6	72.8(1)
Soviet-occupied Zone of Germany	65.1	_
Albania	_	_
Bulgaria	108,2	1.0
Czechoslovakia	120.6	19.3
Hungary	108.6	17.3
Rumania	124.4	-
TATAL	1,458.1	249.8
Communist China	74.6	_
Mongolia, North Korea, North Vietnam	16.9	
TOTAL	91.5 	
GRAND TOTAL	1,549.6	249.8

<sup>(1)</sup> of which \$72.5 million government-to-government credits.

NATO CONFIDENTIAL C-M(65)58

#### TABLE III

(in million US \$)

1959		1960		1961		1962		1963		1964		
		Second half	First half		First half		First half	Second half	First half	Second half	First half	Second half
(i) NATO CO	UNTRIES		RTS TO	THE US	SR_							-
NATO-EUROPE	150.8	252.1	304.1	320.4	341.7	349.4	364.0	369.3	352.0	278.5	257.2	327.3
NATO-NORTH AMERICA	13.7	7.0	18.6	28.2	48.6	20.8	12.4	10.8	10.8	151.3	334.1	105.1
TOTAL	164.5	259.1	322 <b>.7</b>	348.6	390.3	370.2	376.4	380.1	362.8	429.8	591.3	432.4
(ii) NATO COUNTRIES' EXPORTS TO EASTERN EUROPE(1)							1					
NATO-EUROPE NATO-NORTH	467.8	495.1	511.8	553.7	587.4	599.7	590.8	645.8	609.3	672.7	697.8	771.9
AMERICA	40.7	65.7	76.8	105.5	89.7	68.3	88.1	59.1	92.6	91.2	174.9	167.3
TOTAL	508.5	560.8	588.6	659.2	677.1	668.0	678.9	704.9	701.9	763.9	872.7	939.2
(iii) NATO COUNTRIES' EXPORTS TO COMMUNIST CHINA						_						
NATO-EUROPE NATO-NORTH	143.4	187.4	203.5	130.8	95.2	61.0	83.4	50.5	90.6	66.5	69.6	94.3
AMERICA	0.9	0.9	6.4	2.7	55.2	65.9	93.8	44.4	70.1	27.1	54.7	71.7
TOTAL	144.3	188.3	209.9	133.5	150.4	126.9	177.2	94.9	160.7	93.6	124.3	166.0

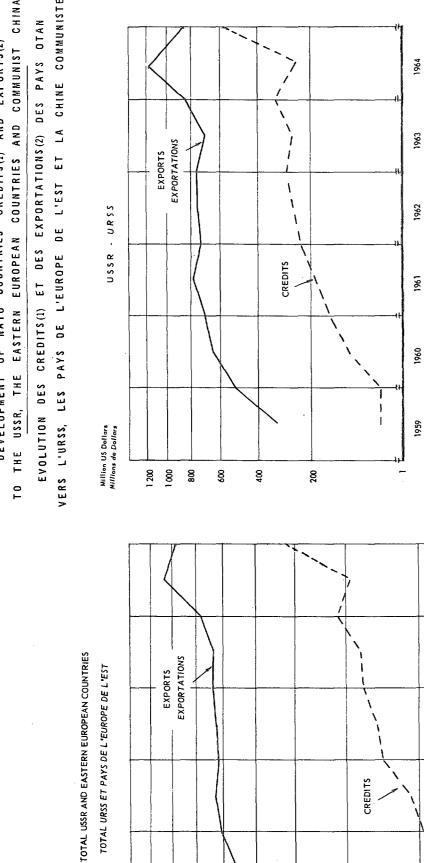
(1) Eastern Europe: Poland, Rumania, Czechoslovakia, Hungary, Bulgaria, Albania and the Soviet-occupied Zone of Germany.

NATO CONFIDENTIAL

NATO CONFIDENTIAL

DEVELOPMENT OF NATO COUNTRIES' CREDITS(1) AND EXPORTS(2) TO THE USSR, THE EASTERN EUROPEAN COUNTRIES AND COMMUNIST CHINA

VERS L'URSS, LES PAYS DE L'EUROPE DE L'EST ET LA CHINE COMMUNISTE EVOLUTION DES CREDITS(1) ET DES EXPORTATIONS(2) DES PAYS OTAN



EXPORTATIONS

EXPORTS

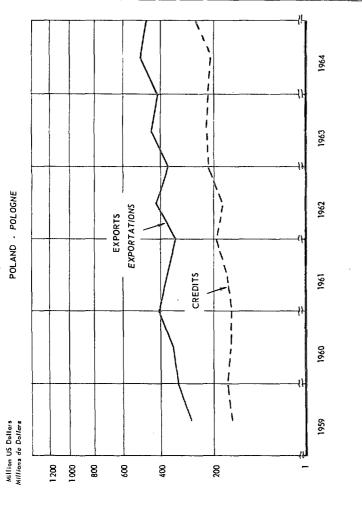
EST.

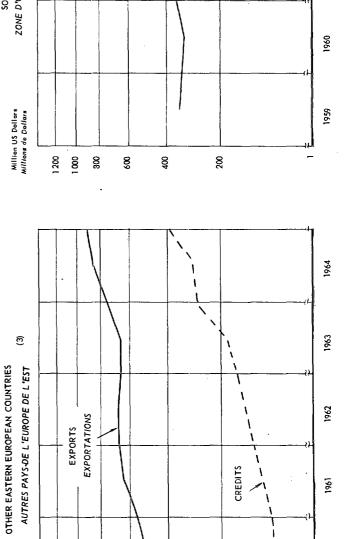
TOTAL URSS ET PAYS DE L'EUROPE DE

Million US Dollars Millions de Dollars

2800 2 400 2 000

3200





8

30

1964

1963

1962

1961

1960

1959

Million US Dollars Millians de Dollars

8

8

8

1 200

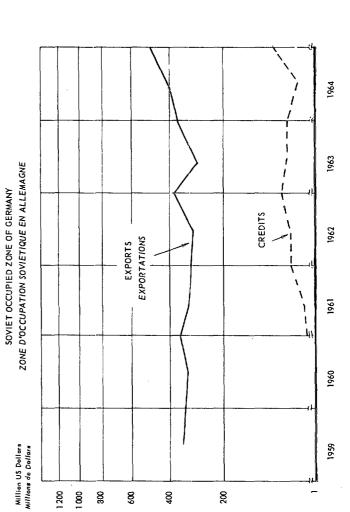
CREDITS

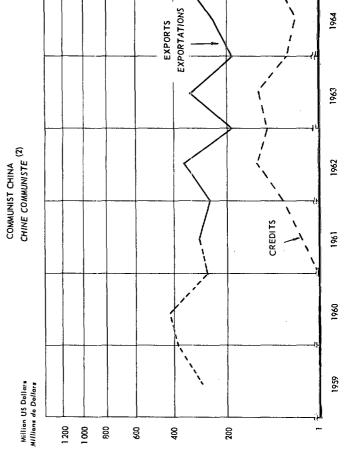
400

1 200

8

1600





(1) Privote crodits guaranteed by Governments Crédit privés garantis par les gouvernements

1960

1959

(2) Export figures are yearly for 1959 and 1960. Beginning 1961 export figures are half yearly and presented as yearly overages.
Les chiffies des exportations sont annuels pour 1959 et 1960. A compter de 1961 les chiffres des exportations sont semestriels et présentés comme des moyennes annuelles.

(3) Albania, Bulgaria, Czechoslovakia, Hungary and Roumania. Albanie, Bulgarie, Tchécoslovaquie, Hongrie et Roumanie.